# **TUNDRA SUSTAINABLE FRONTIER FUND**

MONTHLY UPDATE NOVEMBER 2024



FRANK T



## PAKISTAN LEADS THE WAY IN NOVEMBER

In November, the fund gained 2.3% in USD terms (EUR: +5.2%), outperforming the MSCI FMxGCC Net TR index, which declined by 0.7% in USD terms (EUR: +2.2%), and the MSCI EM Net TR index, which fell by 3.6% in USD terms (EUR: -0.8%). Positive contributors to the fund's absolute return in USD included Pakistan (+2.7% portfolio contribution), Vietnam (+0.5%), and Sri Lanka (+0.3%), while the Philippines (-0.4%) was the weakest-performing sub-portfolio. Relative to the index, the strongest contributors were an overweight position in Pakistan (+2.1% relative contribution), no exposure to Romania (+1.1% relative contribution), and favorable stock selection in Vietnam (+1.1% relative contribution). On the downside, underperformance stemmed from stock selection and an underweight position in Morocco (-0.5% relative contribution), an overweight position in the Philippines (-0.4%), and the absence of holdings in Iceland (-0.4%). The fund's largest single contributor was Pakistani IT company Systems Ltd, representing 8% of the portfolio, which rose by 13% following a strong quarterly report in the previous month. The second-largest contributor was National Bank of Pakistan (5% of the portfolio), which gained 18%, partly due to the removal of minimum deposit rate requirements for certain deposit categories. The largest negative impact came from Vietnamese consumer conglomerate Mobile World, which declined nearly 12% after a strong recovery earlier in the year.



Airlink's factory, Pakistan. Source: Tundra Fonder AB

# PORTFOLIO ADJUSTMENTS

During November, the fund exited its position in Mobile World due to its strong recovery over the past two years and relatively high valuation, reallocating capital to better opportunities. Similarly, the fund divested Turkish software firm LOGO as the company's performance failed to meet our expectations. Proceeds were partially reinvested in Vietnamese port operator Gemadept and Pakistani mobile assembler and distributor Airlink, expanding positions in promising sectors.

DISCLAIMER:



## **KEY MARKET EVENTS**

Pakistan's equity market rose by 15% in November, bringing year-to-date returns to 62%. The rally was fueled by domestic institutional investors returning to equities after sharp declines in interest rates. Inflation reached a six-year low of 4.9% year-on-year in November, prompting expectations of a 200-basis-point rate cut by the central bank in December. The central bank also revised its minimum deposit rate (MDR) policy, removing MDR requirements for institutional and corporate deposits while introducing a minimum profit-sharing rate for individual savings deposits in Islamic banks. This change is expected to compress Islamic banks' net interest margins but benefit conventional banks, like National Bank of Pakistan. This regulatory change could increase National Bank of Pakistan's earnings by 15% next year, while the fund's only holding in an Islamic bank, Meezan Bank, next year's earnings may see a negative impact of 8%.

November saw Sri Lanka's Central Bank reduce its policy rate to 8.0%, transitioning to a single policy rate system. This was accompanied by deflationary pressures, with November's CPI at -2.1%. Inflation is expected to turn positive by Q2 2025 and converge toward a medium-term target of 5%. Sri Lanka also launched its debt exchange program, targeting approximately USD 12.5 billion in International Sovereign Bonds (ISBs), with a deadline for bondholders set for December 12, 2024. Despite these developments, the stock market, which has gained 28% since mid-September, showed little reaction in November. In political developments, the ruling party, NPP, secured a two-thirds parliamentary majority, exceeding expectations. While this provides the government with a mandate for reforms, its coalition of 21 diverse political entities will need to maintain cohesion to ensure stability and effective governance.



Gilgit-Baltistan, Pakistan. Source: Unsplash

DISCLAIMER:



## HOW DO FRONTIER MARKETS RESPOND TO THE AMERICAN ELECTION?

Frontier markets responded cautiously to the U.S. presidential election. President Trump's protectionist rhetoric has initially impacted the country's major trading partners, with China as the primary target. Several companies we regularly engage within Pakistan, as well as insights from discussions during our recent trip to India, have highlighted significant export opportunities. These opportunities stem from Western companies' ambitions to replace as many Chinese imports as possible with goods from other countries. US rhetoric remains aggressive, as evidenced by the outcomes of recent outbursts towards Mexico and Canada. However, predicting actual policy action—such as the Trump administration imposing shockingly high tariffs on all trading partners—is more complex. From an economic perspective, the U.S. cannot realistically do without the cheap imports that sustain its economy. Additionally, any countermeasures would severely impact American companies with global operations. On this point, most analysts seem to agree. However, analysts are divided into two camps regarding potential actions. One camp expects the administration to act recklessly, risking a full-scale trade war. The other believes the harsh rhetoric serves primarily as a negotiating tactic to benefit American businesses and the economy. U.S. stock markets appear aligned with the latter perspective, and we share that view.



Manila, Philippines. Source: Unsplash

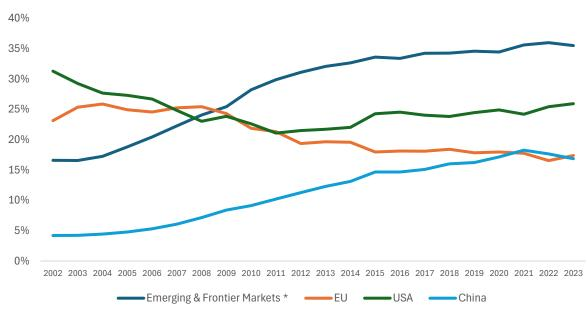
As investors, we adhere to Occam's razor—the simplest explanation is often correct. Based on this principle, we conclude that the most rational strategy for the U.S. involves slowing the rise of China and other major developing countries as global leaders while maintaining access to imports and fostering relationships with growing export markets. Furthermore, Trump's antagonistic approach—criticizing allies like Canada and Europe while promising reduced military involvement abroad—might inadvertently weaken what was once a united opposition to China. Emerging and frontier markets, comprising low-income to upper-middle-income countries as defined by the World Bank, are unlikely to take sides. Instead, they will act in their interests. India's sharp increase in oil imports

DISCLAIMER:



from Russia following the invasion of Ukraine exemplifies this pragmatism. Many of these countries maintain a cautious stance toward the U.S. and will not jeopardize relationships with other key trading partners.

Looking ahead to the next decades, it is inevitable that the fastest-growing segment of the global economy will continue to be emerging and frontier markets. Their influence will rise as America's relative dominance diminishes. These countries are aware of this trajectory and are prepared to adopt a long-term perspective. The question remains how rationally the U.S. will act. While the rhetoric is likely to remain harsh and threatening, we hope the Trump administration's economic understanding exceeds what is often expressed publicly, and that common sense will ultimately prevail. Regardless of the chosen path, we believe our primary markets—low-income and lower-middle-income countries—will continue to perform relatively well. Their rise is inevitable.



# FIGURE 1: EMERGING AND FRONTIER MARKETS SHARE OF WORLD GDP (%)

Source: World Bank; \* Emerging & Frontier Markets defined as all countries in the categories low-income markets up to upper-middle-income markets.

DISCLAIMER:





#### ABOUT THE FUND

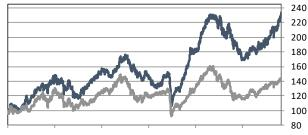
Tundra Sustainable Frontier Fund focuses on the next generation of emerging markets such as Vietnam, Bangladesh, Sri Lanka, Pakistan, Egypt and Nigeria. Featuring strong population growth, rapid urbanisation, investments in infrastructure, growing middle classes and stabilising political environments, a vast majority of international investors are yet to discover these markets.

The fund is managed according to Tundra's active stock picking philosophy and backed by local research offices in Asia. Investments are based on an ESG approach where each investment has to comply with the UN Global Compact with regards to human rights, labour rights, corporate governance and environmental impacts. The fund is registered in Sweden and is fully UCITS compliant. Read more about latest developments <u>here</u>.

RETURN*	NAV (EUR)	1M	YTD	1Y	3Y	Inception
Tundra Sustainable Frontier (EUR)	28.10	5.2%	26.6%	25.7%	2.3%	133.6%
Benchmark	696.18	2.2%	14.6%	16.8%	-7.5%	43.6%
* Eurodiraturas calculated on SEK class converted to ELIP in order to provide the longest possible data set						

<sup>t</sup> Fund returns calculated on SEK class converted to EUR in order to provide the longest possible data set.

#### THE FUND VS BENCHMARK (SINCE INCEPTION)



Apr-13 Apr-15 Apr-17 Apr-19 Apr-21 Apr-23 — Tundra Sustainable Frontier (EUR) — MSCI FM xGCC Net TR (EUR)

#### THE FUND VS BENCHMARK (YTD)



— Tundra Sustainable Frontier (EUR) — MSCI FM xGCC Net TR (EUR)

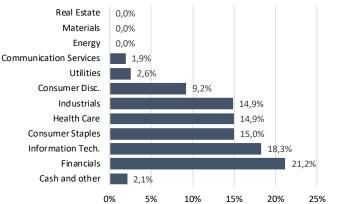
#### FUND MONTHLY PERFORMANCE

	Jan	Feb	Mar	Apr	May	Jun	Jul	Aug	Sep	Oct	Nov	Dec	YTD
2013				0.3%	7.9%	-6.5%	4.6%	-4.6%	-0.7%	1.7%	4.0%	4.1%	8.7%
2014	4.6%	-4.5%	4.0%	4.0%	5.6%	0.6%	3.4%	-0.9%	4.5%	-2.6%	-0.2%	0.6%	22.3%
2015	4.3%	0.5%	1.3%	0.6%	-0.3%	-2.5%	-0.5%	-4.1%	-3.0%	5.6%	1.6%	-4.7%	-1.7%
2016	-5.1%	-2.8%	-2.8%	0.9%	7.1%	0.3%	2.4%	4.3%	1.4%	1.1%	2.6%	0.9%	10.1%
2017	0.2%	3.9%	2.2%	0.4%	-0.7%	0.2%	-3.6%	-0.2%	3.6%	1.9%	2.2%	0.4%	10.7%
2018	6.0%	0.6%	1.2%	1.3%	-4.9%	-2.3%	-2.6%	-0.4%	-1.8%	-1.9%	-2.4%	-4.6%	-11.6%
2019	3.2%	2.4%	-0.7%	-2.5%	-3.1%	-4.7%	1.1%	0.8%	0.9%	-0.6%	9.3%	-2.2%	3.2%
2020	1.6%	-6.1%	-22.9%	13.8%	4.0%	2.3%	-2.2%	7.4%	5.7%	4.6%	7.6%	5.0%	16.8%
2021	5.2%	0.7%	2.6%	-1.8%	5.5%	6.9%	2.2%	2.5%	3.9%	1.4%	1.4%	0.1%	34.7%
2022	-0.1%	-1.8%	-4.1%	5.4%	-6.7%	-4.1%	-1.2%	8.4%	-5.6%	-3.4%	-2.1%	-2.6%	-17.4%
2023	-4.5%	-0.1%	-5.4%	0.3%	3.4%	-1.7%	6.8%	-1.5%	0.6%	-3.8%	5.2%	-0.8%	-2.3%
2024	-0.3%	4.1%	3.6%	-2.8%	4.4%	3.4%	0.8%	2.2%	-1.1%	4.8%	5.2%		26.6%
									Sourc	e: Bloomb	erg, MSC	l, Tundra	Fonder

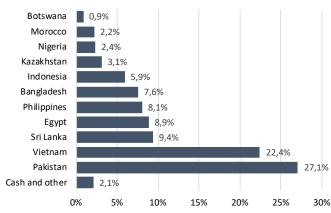
DISCLAIMER:



## SECTOR ALLOCATION



## COUNTRY ALLOCATION



LARGEST HOLDINGS	WEIGHT	COUNTRY	P/E 24E	P/E 25E	YIELD	RETURN 1M (EUR)
Systems Ltd	8.5%	Pakistan	18.7	14.3	1.3%	16.4%
Ree	7.5%	Vietnam	15.7	14.1	1.4%	7.5%
FPT Corp	6.6%	Vietnam	28.4	22.5	1.5%	8.9%
Square Phar Ltd-Ord	5.7%	Bangladesh	8.2	7.1	5.0%	3.6%
National Bank of Pakistan	5.5%	Pakistan	13.5	3.8	4.2%	21.1%
Century Pacific Food	4.6%	Philippines	22.6	19.6	1.6%	2.2%
Airports Corp Of Vietnam	4.4%	Vietnam	28.6	24.0	0.0%	9.2%
GB Corp	4.3%	Egypt	6.7	5.3	2.5%	0.7%
Meezan Bank Ltd	4.2%	Pakistan	3.7	4.9	12.6%	0.8%
Medikaloka Hermina TBK	4.0%	Indonesia	38.0	31.4	0.7%	3.5%

BEST PERFORMERS	RETURN (EUR)	WORST PERFORMERS	<b>RETURN (EUR)</b>
AGP Limited	27.9%	Col Financial	-12.3%
Beximco Pharmaceutical GDR	22.2%	Stanbic IBTC Holdings Plc	-7.9%
Abbott Laboratories Ltd	21.5%	Media Nusantara	-7.4%
National Bank of Pakistan	21.1%	Puregold Price Club	-4.0%
Systems Ltd	16.4%	BRAC Bank Ltd	-3.7%

FACTS		<b>RISKS AND COSTS*</b>	
Inception date	2013-04-02	Active risk (Tracking error)	8.9%
Pricing	Daily	Active share	91.6%
Manager	Tundra Fonder AB	Standard deviation	11.6%
Benchmark index	MSCI FM xGCC Net TR (EUR)	Standard deviation, benchmark	9.5%
ISIN	SE0006789897	Beta	0.81
Bloomberg	TUNDFRF SS	Information ratio	0.13
IBAN	SE445000000058648209218	Holdings	39
BIC	ESSESESS	Risk level 5 of 7 (refer to KII	D for more info)
Custodian	SEB	Management fee/year (all inclusive **)	2.5%
Auditor	PWC	AuM	193.7 MEUR
EU SFDR Classification	Article 8		

\* Risk indicators are based on monthly rolling 24 months of return data.

\*\* The management fee includes variable custody fees, audit, legal and marketing expenses.

Source: Bloomberg, MSCI, Tundra Fonder

#### DISCLAIMER:



## DISCLAIMER

Capital invested in a fund may either increase or decrease in value and it is not certain that you be able to recover all of your investment. Historical return is no guarantee of future return. The state of the origin of the Fund is Sweden. This document may only be distributed in or from Switzerland to qualified investors within the meaning of Art. 10 Para. 3,3bis and 3ter CISA. The representative in Switzerland is OpenFunds Investment Services AG, Seefeldstrasse 35, 8008 Zurich, whilst the Paying Agent is Società Bancaria Ticinese, Piazza Collegiata 3, 6501 Bellinzona, Switzerland. The Basic documents of the fund as well as the annual report may be obtained free of charge at the registered office of the Swiss Representative.

The publication is issued by Tundra Fonder AB ("Tundra") and the information – assumptions, opinions, valuations, recommendations etc – presented in this publication have been compiled by Tundra. The publication is based on generally available information from sources that Tundra believes to be reliable. However, Tundra cannot guarantee the accuracy of this information. This presentation – as well as all or parts of its content – may not be duplicated or distributed under any circumstances without the written permission of Tundra.

The information in this presentation does not take into account the specific investment goal, financial situation or needs of any specific recipient. The information should not be regarded as a personal recommendation or investment advice. The client should always seek adequate professional advice before taking any investment decision and each such investment decision is taken independently by the client and at the client's own risk. Tundra accepts no liability whatsoever for any direct or consequential loss of any kind arising from the use of this presentation.

## Risks

Investments in financial instruments are associated with risk and an investment may both increase and decrease in value or even become worthless. Historical returns are no guarantee of future returns. International investments, particularly those on new markets in developing and growth countries (such as Eastern Europe (including Russia), Asia, Latin America and Africa), are normally associated with a higher level of risk than investments in Swedish or other developed markets' securities. These risks include both political and economic uncertainty in other countries as well as currency fluctuations. These risks are particularly high on new markets since these countries may have relatively unstable governments and immature markets and economies.

DISCLAIMER: